


# Supporting customers through a facility's life cycle





## Historic financial performance

Reported revenues reflect flexibility and diverse sector focus

Reported margins impacted by performance on inherited fixed price US Government projects

Underlying historic margins > 7% on average

Sustainable margin performance at upper end of peer range and Wood business units

Anticipate strong earnings growth for E&S in 2018, margin c7%





# Well positioned in fiagmented growth market of scale

US environmental [source Engineering News Record]

Environmental legislation


Government agency spending

Industrial spending/ economic growth market position
> 200 competitors
[source Figurering News Record]

North American F&C (AHCOM, Jacobs, SNC Lavalin)

Specialist F&I (Arcadis, Tumer & Townsend, Stantec)

### Ordifernizion



#### Ourservice lines



Design, project/construction management, and operations support for both neward operating facilities



Extinguishing contamination liabilities by restoring and redeveloping properties. Includes decommissioning services formetired assets and facilities



Studies, design, and construction support for roads, rail, ports and airports, water/waste management




Studies of underground conditions for dams, levees, infrastructure, facilities, and associated materials testing

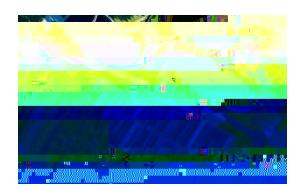


Evaluating natural resources and mitigating/monitoring environmental impacts



Monitoring managing and maintaining regulatory compliance and license to operate





#### Environmental remediation







### **Public infrastructure**






#### Geotechnical and materials



# Environmental sciences and pemitting & compliance







### Revenue synergies









